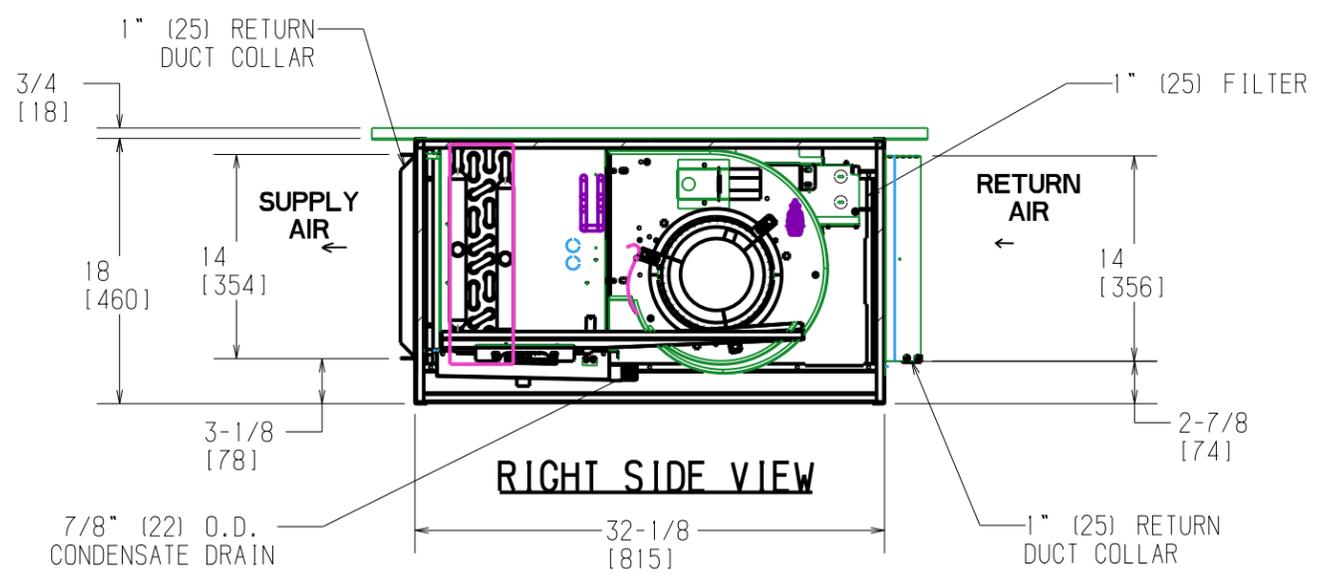
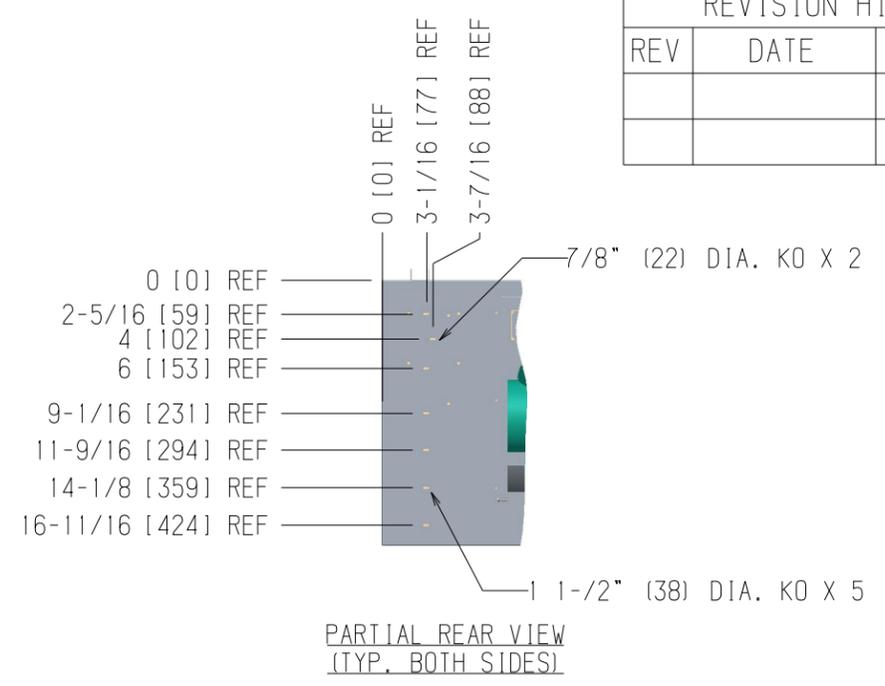
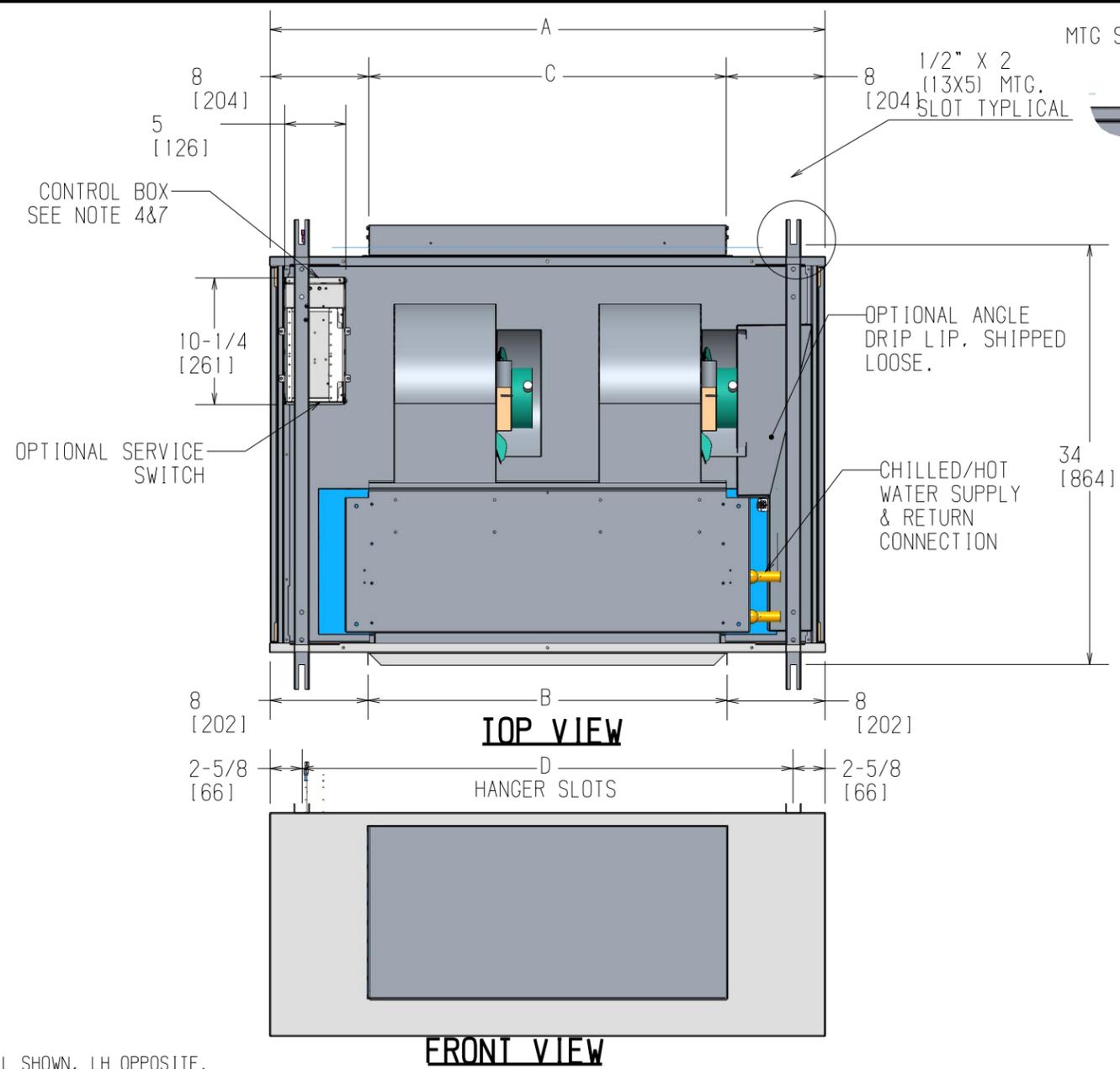


REVISION HISTORY		
REV	DATE	ECN
		21-0295
		21-0295



- NOTES:
1. RH COIL SHOWN. LH OPPOSITE.
 2. ALL DIMENSIONS ARE +/- .25 (6). DRAWING NOT TO SCALE.
 3. PRODUCT SPECIFICATIONS ARE SUBJECT TO CHANGE WITHOUT NOTICE.
 4. CONTROL BOX SIZE AND POSITION MAY VARY (CONSULT FACTORY)
 5. POSITION MAY VARY.
 6. SERVICE ACCESS IS LOCATED ON THE FRONT OF THE CONTROL BOX.
 7. KNOCKOUTS ON THE BOTTOM AND SIDE OF THE CONTROL BOX FOR INCOMING POWER CONNECTIONS
 8. DRIP LIP RECOMMENDED. REQUIRED WHEN VLVE PKG IS ORDERED.

Unit Model	Dimensions - Inches (Millimeters)				Quantity/Unit	
	A	B	C	D	Blower	Motor
HFHW 06	31 (787)	15 (381)	15 (381)	26 (660)	1	1
HFHW 08	36 (914)	20 (508)	20 (508)	31 (787)	1	1
HFHW 10	40 (1016)	24 (610)	24 (610)	35 (889)	1	1
HFHW 12	45 (1143)	29 (737)	29 (737)	40 (1016)	2	2
HFHW 14	50 (1270)	34 (864)	34 (864)	45 (1143)	2	2
HFHW 16	55 (1270)	39 (991)	39 (991)	50 (1270)	2	2
HFHW 18	60 (1524)	44 (1118)	44 (1118)	55 (1397)	2	2
HFHW 20	64 (1626)	48 (1219)	48 (1219)	59 (1499)	2	2



Perfect Fit.
Uncommonly Fast.

TITLE
HIGH PERFORMANCE HORIZONTAL (HFHW)

DWC NO		REV	
DRAWN	DATE	APPROVED	DATE